

Content

Our Story	4
What's New	6
LocknLock Cookware	8



SPECIAL	10
SUIT	12
DECORE	16
HARD & LIGHT PRO	22
SUIT STAINLESS	26
SUIT MELLOW	30
ROLLING POP	34
SUIT BRIC	38
ESSENTIAL	42
SOMA	44











Our Story

We provide reassurance technology trusted for everyday life.

We are your companion, always close to your everyday life, bringing change to your world. The warm aroma from the kitchen, the excitement of starting something new, and every moment filled with laughter when family and friends gather –we are always there with you. Every product and service we offer is deeply connected to your daily life, enriching it in every way. We are always the most trustworthy choice for you. With unwavering quality and a warm heart, we will stay by your side for the long haul. Together, we will open the door to better days, every day, right by your side.

Brand Core Value

LocknLock resolves customer distrust, discomfort, and anxiety with a warm and inclusive approach

Confidence

Turning distrust into trust with absolute reliability

Comfort

Providing comfort by resolving everyday inconveniences

Constancy

Easing anxiety through lasting durability

What's New?



HARD & LIGHT Pro SPECIAL



Suit BRIC SPECIAL



18cm 20L LocknLock 학연학 통칭합 H 변수생비

Rolling Pop SPECIAL



Cookware

From Start to Finish, Make Cooking a Joy

LocknLock cookware brings ease and delight to every moment in the kitchen. With even heat distribution, ergonomic design, and safe nonstick coatings, our pots, pans, and kitchen tools enhance not just the joy of cooking — but also the quality of every dish.

Whether you're preparing everyday meals or trying something new, LocknLock is your trusted kitchen companion, adding warmth, comfort, and creativity to your culinary life.

Special

Essential





Special

The Specials — For a Kitchen with Personality

From Home Restaurant to Design and Master Series, our special lines combine aesthetic charm with performance. With every detail refined, they bring a sense of occasion to everyday moments, elevating your kitchen experience in both style and function.

Suit



Capacity

18cm, 20cm, 22cm 24cm, 26cm

Materials

Body - Aluminum, ceramic coating (pot), non-stick coating (frying pan) Handle - Heat-resistant glass, silicone Lid - Bakelite with rubber coating

Functions Induction Safe Electric Range Safe Gas Range Safe Highlight Safe

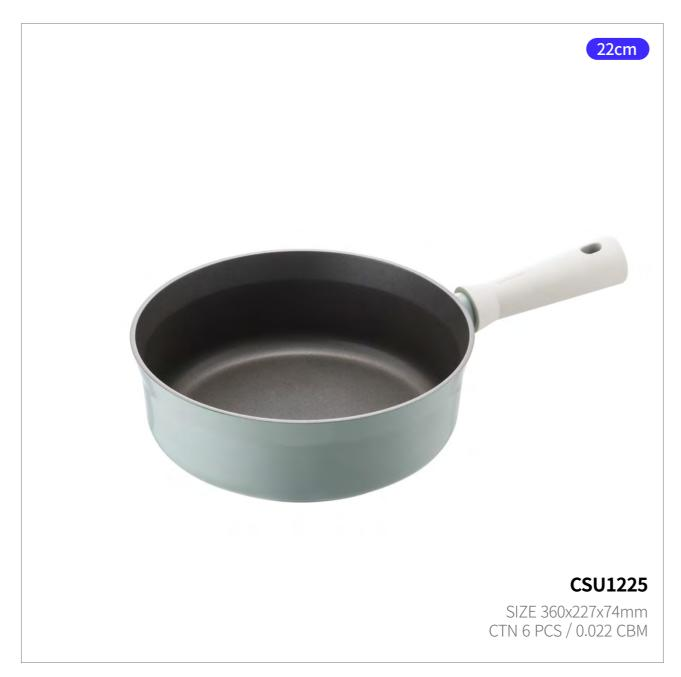


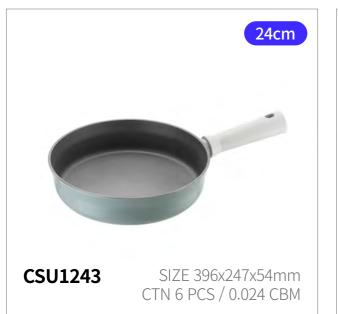
reddot winner 2022

- 1. Stylish cookware designed to sit perfectly on induction cooktops
- 2. Fast cooking in just about 2 minutes with True Wide Full Induction base technology
- 3. Optimal thickness ensures safe cooking with no base deformation or slipping
- 4. Sleek, soft-touch handle for extra comfort and convenience no unnecessary length
- 5. Durable ceramic-coated pots that resist discoloration & non-stick coated pans that prevent food from sticking

Full Induction Base for Faster, More Efficient Cooking.

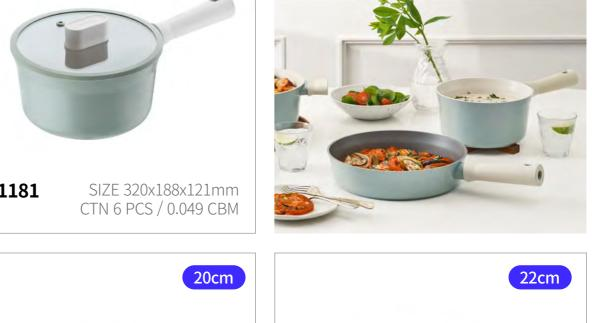




















Decore



Capacity

14cm, 18cm, 20cm, 22cm,

24cm, 26cm, 28cm

Materials

Body, Lid - Pressed aluminum

Handle, Knob - Bakelite

Functions Induction Safe

Gas Range Safe

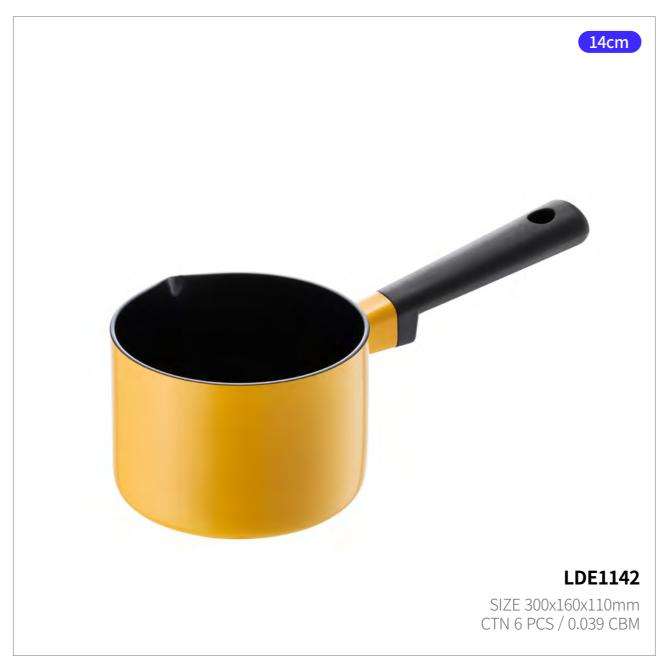
Highlight Safe

*14cm Pan: No Induction



- 1. Personalized cookware with color options by item to match individual tastes
- 2. Retro-inspired, stylish cookware that elevates your tabletop presentation
- 3. Enhanced induction technology for improved heat efficiency and faster cooking
- 4. Purpose-specific coating applied for optimal performance in pots and pans
- 5. Comfortable handle designed with enhanced safety in mind












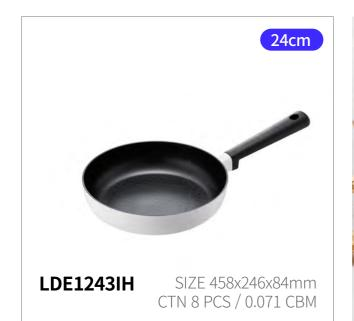













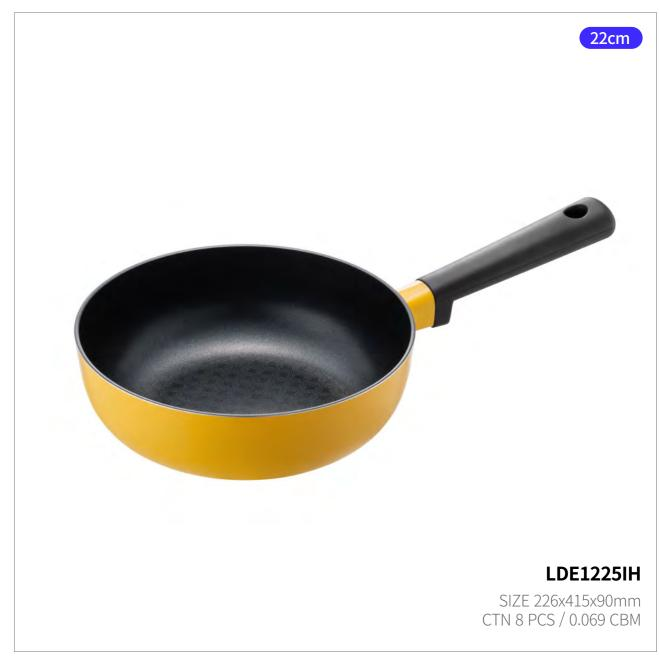
















Hard & Light Pro



Capacity 24cm, 26cm, 28cm, 30cm

Body - Aluminum Materials

(Fluororesin coating)

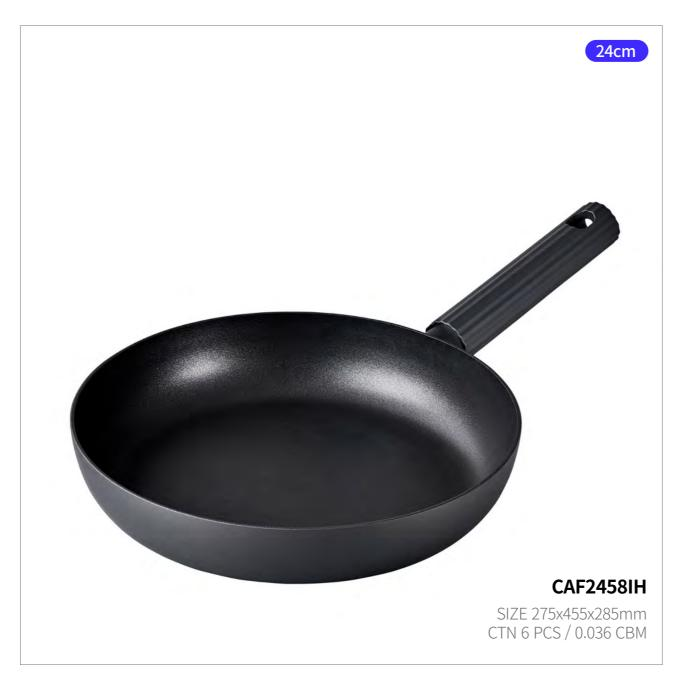
Functions Induction Safe


Electric Range Safe Gas Range Safe Highlight Safe



- 1. Powerful coating performance returns with the upgraded F7
- 2. Exceptional durability with hard anodizing
- 3. Lighter weight and a wider cooking surface
- 4. Stylish and ergonomic handle that fits comfortably in one hand
- 5. Excellent heat conductivity and retention for faster cooking





















Suit Stainless



20cm, 24cm, 28cm Capacity

Materials Body - Stainless steel 304

> (Fluororesin coating) Handle - Stainless steel 304 (Fluororesin coating)

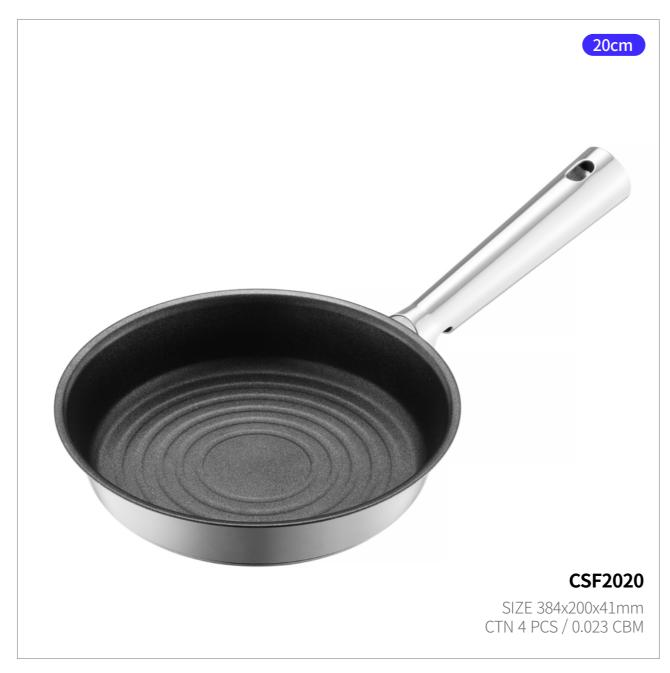
Functions Induction Safe

Electric Range Safe Gas Range Safe Highlight Safe



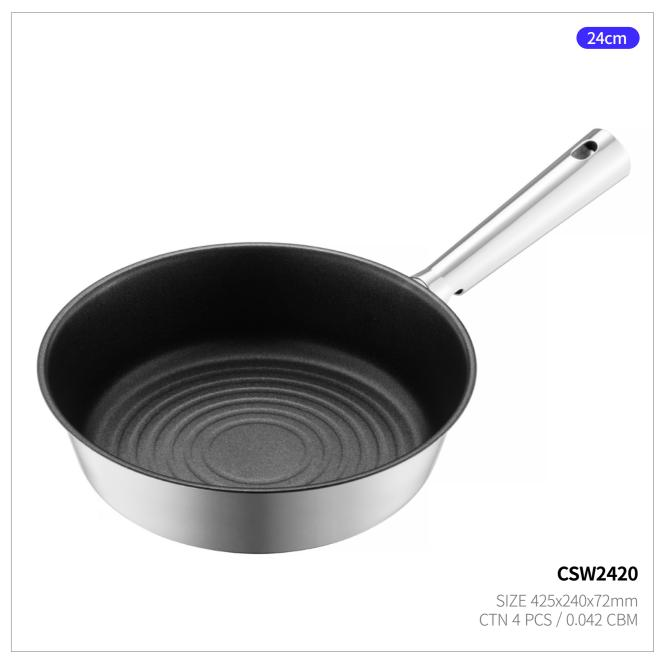
- 1. Safe and easy-to-use stainless steel 304 frying pan
- 2. Enjoy silky-smooth cooking with premium coating from Swiss ILAG
- 3. Stainless steel frying pan with Oil Balance System the ultimate induction pan technology
- 4. Concave press and Oil Locking tech prevent oil from spreading and base from lifting
- 5. Triple-layered base enhances heat conductivity and retention















Suit Mellow



Capacity 12cm, 14cm, 18cm, 20cm, 1.5L

Materials Body - Enamel-coated steel plate

Handle - Wood


Lid - Square Canister Lid Polyethylene (PE)

Functions Induction Safe

Gas Range Safe Highlight Safe No Microwave



- 1. Enamel pot series with a warm and emotional design
- 2. Hygienic and safe material with a glass-coated finish
- 3. Practical set for all generations and various cooking needs
- 4. oils quickly and feels light the perfect everyday pot
- 5. Compatible with various heat sources















Rolling Pop



Capacity 16cm, 18cm, 22cm

Materials Body - Aluminum

(Ceramic / Ceramic coating)
Knob, Handle - Bakelite
Pan Body - Aluminum
(Fluororesin / Ceramic coating)

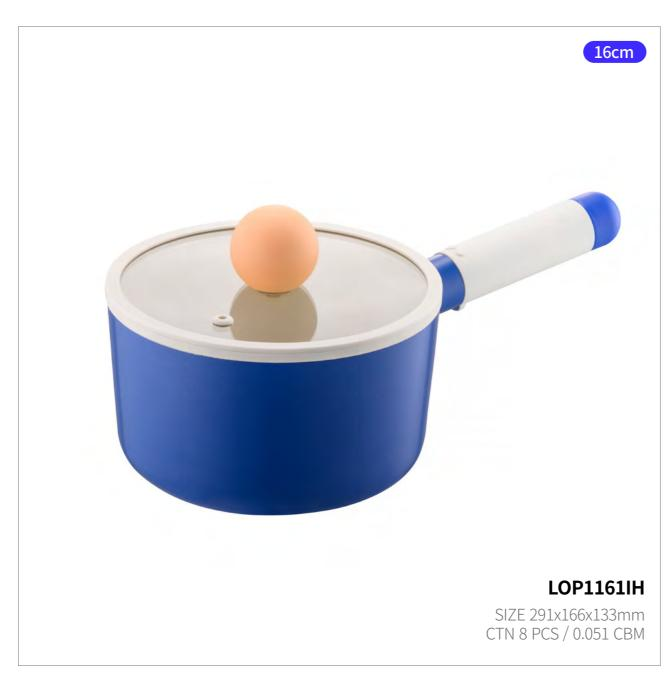
Functions Induction Safe

Electric Range Safe Gas Range Safe Highlight Safe

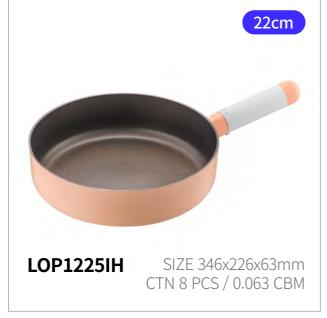


- 1. Rolling Pop makes even ordinary meals feel special and brings joy to your precious kitchen space
- 2. A unique design that brightens up your everyday routine, Charming and emotionally uplifting colors
- 3. Compact size perfect for 1–2 servings
- 4. Optimized coating for both pots and pans
- 5. Soft rubber-coated handle for a comfortable grip













Suit BRIC



Capacity 18cm, 20cm, 22cm, 24cm, 26cm

Materials Body - Aluminum

(ILAC ceramic coating)
Pan Body - Aluminum

(ILAC premium non-stick coating)

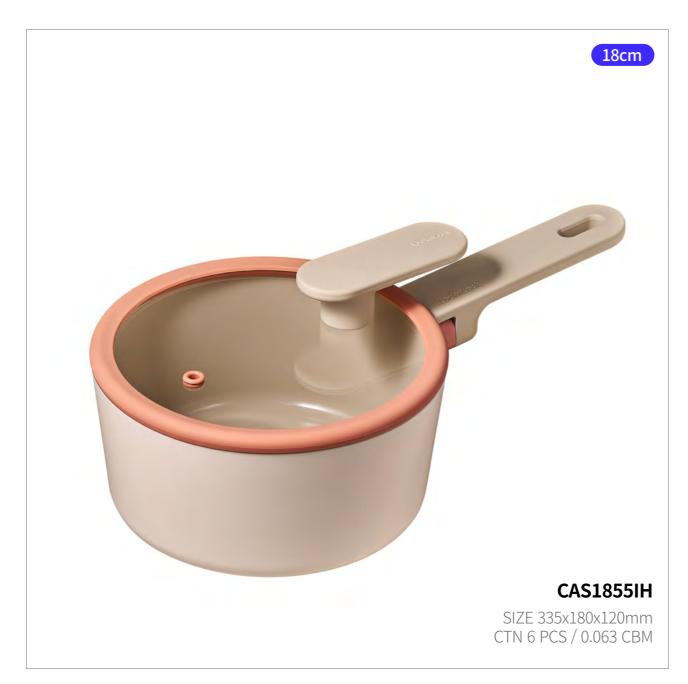
Functions Induction Safe

Electric Range Safe Gas Range Safe Highlight Safe No Dishwasher



- 1. Suit Brick interior cookware that fits perfectly on induction cooktops
- 2. Equipped with an Oil Locking System
- 3. Durable ceramic-coated pot that resists discoloration
- 4. Optimal thickness minimizes base deformation
- 5. Stackable design for efficient kitchen storage






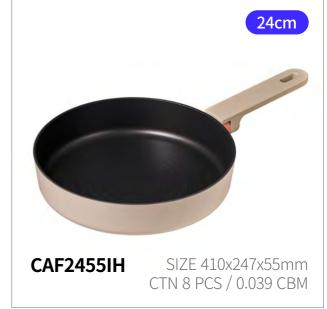


















Essential

The Essentials, Perfected — For Everyday Cooking

Our basic lineup is optimized for daily use, with lightweight construction and well-balanced heat conduction that make cooking easy for anyone.

Soma



Capacity

20cm, 24cm, 26cm, 28cm, 30cm

Materials

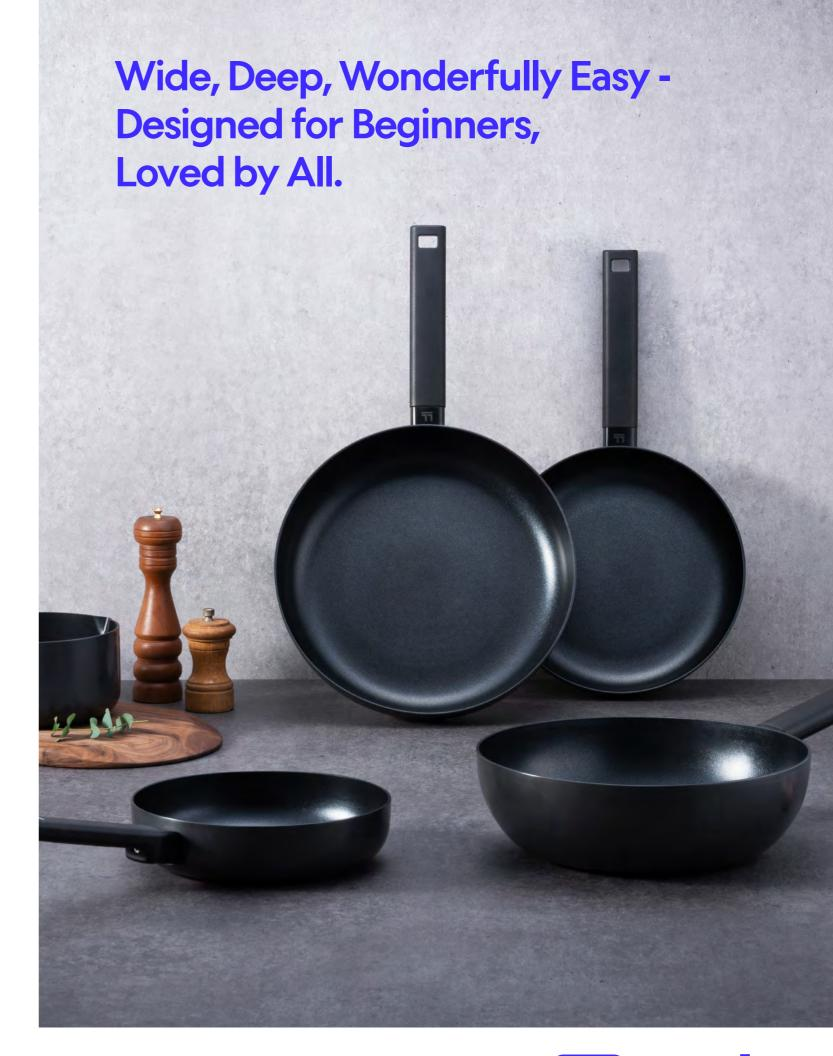
Body - Pressed aluminum (Titanium coating [interior], Fluororesin coating [exterior]) Handle - Aluminum (bracket),

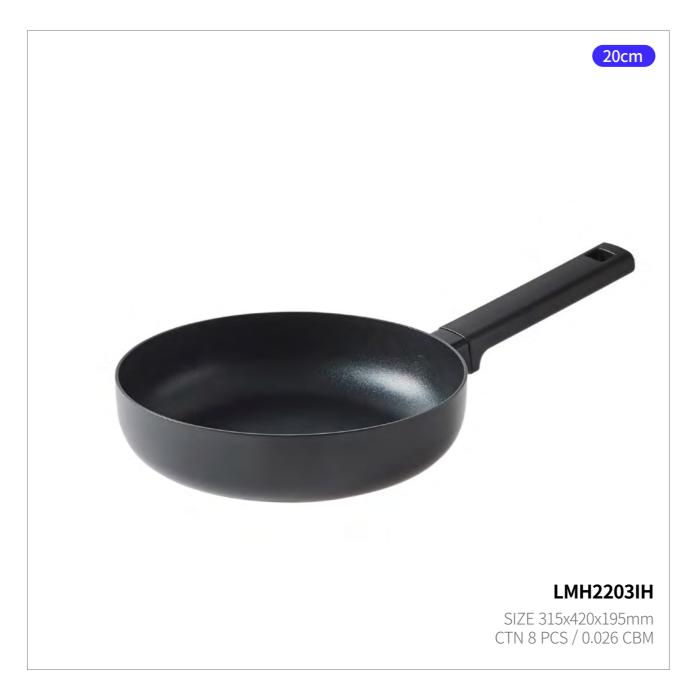
Bakelite

Functions Induction Safe Electric Range Safe Gas Range Safe Highlight Safe



- 1. Cook cleanly without spills thanks to the deep and wide body design
- 2. Durable coating resists peeling and prevents sticking over time
- 3. Upgraded non-stick exterior makes cleanup easier than ever
- 4. Lightweight design and comfortable handle reduce strain on your wrist
- 5. High heat efficiency on induction cooktops allows faster cooking

















LMH2303IH

30cm

SIZE 406x630x187mm







www.LocknLock.com